EDUCATION PLACEMENT

Enrolled in School	159
Enrolled in Career & Technical Education	38
Enrolled in Special Education	55
GED Certificates Awarded0	FY17 0
High School Diplomas Awarded 6	FY17 7

EDUCATION PLACEMENT WHILE ON PAROLE

District High School	60
Charter School	29
Online School	6
GED Preparation	9
Post-Secondary School	5
Vocational Training	8
Employment	45

HEALTH SERVICES

Hospital Admissions	0
Intake Medical Screenings	35
Intake Dental Screenings	27
Medical Visits	88
Dental Visits	83
Nursing Sick Call Visits	1,113
Mental Health Visits	62

TREATMENT PROGRAMS

CORE PROGRAM	MALE	FEMALE	TOTAL
New Freedom	174	17	191
SPECIALTY PROGRAMS	– Treatment in	addition to Core	Program
Sexual Behavior	21	0	21
Mental Health	10	11	21
Substance Treatment	37	6	43
	68	17	85

RECIDIVISM RATES

Recidivism: Return to custody with the Arizona Department of Juvenile Corrections (ADJC) or the Arizona Department of Corrections (ADC) following the release from a first time ADJC commitment.

LENGTH OF FOLLOW-UP	CRIMINAL OFFENSES	CRIMINAL OFFENSES & TECHNICAL VIOLATIONS OF ADJC PAROLE
12 Months (2014 Releases)	26.9%	36.9%
24 Months (2013 Releases)	31.6%	46.4%
36 Months (2012 Releases)	32.3%	43.4%

COMMITMENT OFFENSES

(Parole total does not include Interstate "In" youth)

	SECURE CARE	PAROLE
Property	56	18
Crimes Against Persons	61	19
Drug Offense	22	12
Public Order	17	3
Technical	0	1
Other	31	18
Weapons	4	1
TOTAL	191	72

LEVEL OF OFFENSE

(Parole total does not include Interstate "In" youth)

	SECURE CARE	PAROLE
Felony 1	0	0
Felony 2	11	4
Felony 3	33	16
Felony 4	26	8
Felony 5	14	2
Felony 6	59	18
Misdemeanor	27	11
Technical Offense	21	13
TOTAL	191	72

REFERRAL COUNT

(Parole total does not include Interstate "In" youth)

	SECURE CARE	PAROLE
1 - 3 Referrals	21	14
4 - 6 Referrals	28	15
7 - 9 Referrals	31	7
10 - 12 Referrals	38	11
13 or More Referrals	73	25
TOTAL	191	72

RISK LEVEL

	NUMBER	PERCENTAGE
High	17	8.90%
Medium	107	56.02%
Low	67	35.08%
TOTAL	191	100%

RESTORATIVE JUSTICE

	THIS MONTH	YTD TOTAL
Victim Restitution Collected	\$533.80	\$1,184.92
Victim Notification of Release	3	7

CORRECTIONS Successful JUVENILE THROUGH 40 **DEPARTMENT** SAFER COMMUNITIES ARIZONA

JUST THE FACTS

AUGUST 2016

Douglas A. Ducey
GOVERNOR

JEFF HOOD
INTERIM DIRECTOR

For further information please contact:

ARIZONA DEPARTMENT OF JUVENILE CORRECTIONS

1624 West Adams Street Phoenix, Arizona 85007 (602) 364-4051

http://www.azdjc.gov

This report contains preliminary statistics.
Updates will be posted on the ADJC
website. Please refer to the online reports
for the most current data. Thank you.

Revised: September 12, 2016

ADJC CENSUS

CATEGORY	MALE	FEMALE	TOTAL
Secure Care	174	17	191
Community Supervision (Parole)	157	21	178
Probation (Interstate Out)	58	17	75
TOTAL ADJC POPULATION	389	55	444

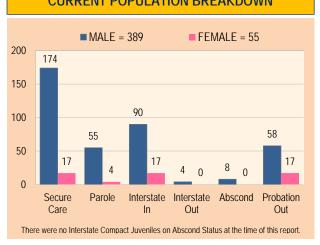
SECURE CARE POPULATION DETAIL

CATEGORY	MALE	FEMALE	TOTAL
Design Capacity	410	40	450
Juvenile Population	174	17	191
BED SURPLUS	236	23	259
MONTHLY ADMISSIONS	MALE	FEMALE	TOTAL
New Commitment	20	0	20

MONTHLY ADMISSIONS	MALE	FEMALE	TOTAL
New Commitment	20	0	20
Parole Violator (Revoked)	14	1	15
Re-Commitment	0	0	0
TOTAL ADMISSIONS	34	1	35

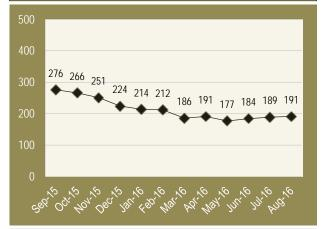
MONTHLY RELEASES	MALE	FEMALE	TOTAL
Release to Community	16	3	19
Aged Out (18)	9	3	12
Transfer to Adult	1	0	1
Ice Discharge	1	0	1
TOTAL RELEASES	27	6	33
MONTHLY GROWTH	7	-5	2

CURRENT POPULATION BREAKDOWN

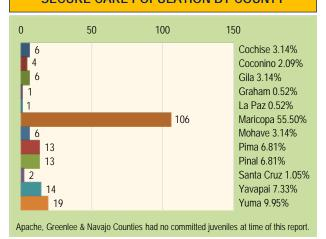


MONTHLY SECURE CARE POPULATION

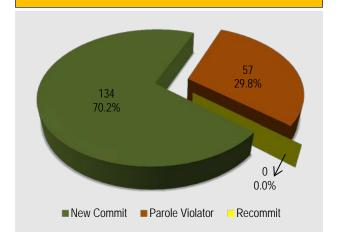
(Population based on the last day of each month.)



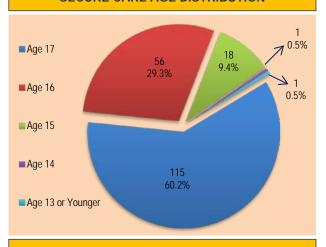
SECURE CARE POPULATION BY COUNTY



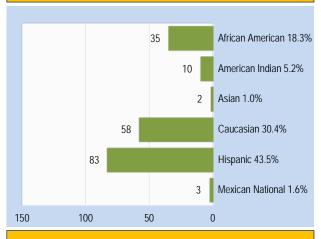
SECURE CARE POPULATION BY STATUS



SECURE CARE AGE DISTRIBUTION



SECURE CARE ETHNIC DISTRIBUTION



NEW COMMITS RELEASED BY TIME SERVED

